

PSA Certified Functional API Step by Step Guide Version 1.6



Document number:	JSADEN006
Version:	1.6
Author	PSA JSA Members: Arm Limited Brightsight B.V. CAICT Prove & Run S.A.S. Riscure B.V. Trust CB B.V. UL TS B.V.
Authorized by:	PSA JSA Members
Date of Issue:	15/02/2019

© Copyright Arm Limited 2017-2020. All rights reserved.

Copyright ©2017-2020 Arm Limited or its affiliates. All rights reserved. The copyright statement reflects the fact that some draft issues of this document have been released, to a limited circulation.

Non-Confidential Proprietary Notice

This document is protected by copyright and other related rights and the practice or implementation of the information contained in this document may be protected by one or more patents or pending patent applications. No part of this document may be reproduced in any form by any means without the express prior written permission of Arm. No license, express or implied, by estoppel or otherwise to any intellectual property rights is granted by this document unless specifically stated.

Your access to the information in this document is conditional upon your acceptance that you will not use or permit others to use the information for the purposes of determining whether implementations infringe any third-party patents.

THIS DOCUMENT IS PROVIDED "AS IS". ARM PROVIDES NO REPRESENTATIONS AND NO WARRANTIES, EXPRESS, IMPLIED OR STATUTORY, INCLUDING, WITHOUT LIMITATION, THE IMPLIED WARRANTIES OF MERCHANTABILITY, SATISFACTORY QUALITY, NON-INFRINGEMENT OR FITNESS FOR A PARTICULAR PURPOSE WITH RESPECT TO THE DOCUMENT. For the avoidance of doubt, Arm makes no representation with respect to, and has undertaken no analysis to identify or understand the scope and content of, patents, copyrights, trade secrets, or other rights.

This document may include technical inaccuracies or typographical errors.

TO THE EXTENT NOT PROHIBITED BY LAW, IN NO EVENT WILL ARM BE LIABLE FOR ANY DAMAGES, INCLUDING WITHOUT LIMITATION ANY DIRECT, INDIRECT, SPECIAL, INCIDENTAL, PUNITIVE, OR CONSEQUENTIAL DAMAGES, HOWEVER CAUSED AND REGARDLESS OF THE THEORY OF LIABILITY, ARISING OUT OF ANY USE OF THIS DOCUMENT, EVEN IF ARM HAS BEEN ADVISED OF THE POSSIBILITY OF SUCH DAMAGES.

This document consists solely of commercial items. You shall be responsible for ensuring that any use, duplication or disclosure of this document complies fully with any relevant export laws and regulations to assure that this document or any portion thereof is not exported, directly or indirectly, in violation of such export laws. Use of the word "partner" in reference to Arm's customers is not intended to create or refer to any partnership relationship with any other company. Arm may make changes to this document at any time and without notice.

If any of the provisions contained in these terms conflict with any of the provisions of any click through or signed written agreement covering this document with Arm, then the click through or signed written agreement prevails over and supersedes the conflicting provisions of these terms. This document may be translated into other languages for convenience, and you agree that if there is any conflict between the English version of this document and any translation, the terms of the English version of the Agreement shall prevail.

The Arm corporate logo and words marked with ® or [™] are registered trademarks or trademarks of Arm Limited (or its subsidiaries) in the US and/or elsewhere. All rights reserved. Other brands and names mentioned in this document may be the trademarks of their respective owners. Please follow Arm's trademark usage guidelines at http://www.arm.com/company/policies/trademarks.

Copyright © 2018 Arm Limited (or its affiliates). All rights reserved.

Arm Limited. Company 02557590 registered in England. 110 Fulbourn Road, Cambridge, England CB1 9NJ.

PSA Functional API Certified Step by Step Guide

Getting your product PSA Functional API Certified

Background:

PSA Functional API certification is an API compliance program that ensures PSA Root of Trust (PSA-RoT) security functions can be accessed using the PSA Functional APIs. Test suites are provided so that chip vendors, OS providers and OEMs can check the correct functioning of the PSA Functional APIs and help enable a security ecosystem based on interoperable solutions.

The following is provided as guidance for developers wanting to showcase their PSA Functional API Certified solutions on **psacertified.org**. If you have further questions of PSA Functional API certification, please email **psacertified@arm.com**.

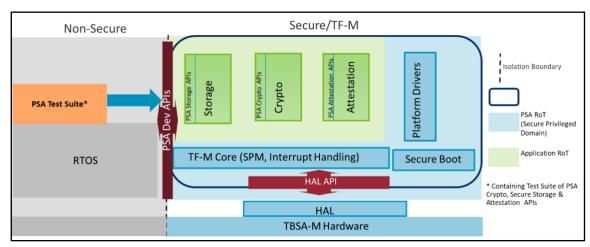


Fig. 1: PSA Functional API test suites testing security functions of Trusted Firmware-M

Executive Summary

PSA Functional API certification requires developers to run the API compliance test suite on their implementation and submit the results for crypto, secure storage and attestation APIs. If the vendor wishes to use the PSA Functional API logo, they can **request a trademark agreement**. There is also an opportunity to showcase PSA Functional API Certified products on **psacertified.org** (see below how to request this).

Note: TF-M refers to Trusted Firmware for Cortex-M, an open source software reference implementation for Armv8-M based chips.

Getting Your Product PSA Functional API Certified

The steps to gain PSA Functional API certification are slightly different between OS vendor and chip or device vendors.

Steps for OS vendor

- 1. Download the API compliance test suite source code and porting guide. There are tests for crypto, attestation and secure storage APIs
- 2. Port the API compliance test suite application to the RTOS
- 3. Run and pass the compliance checker tests
 - a. Integrate the RTOS with a Functional API Certified device (for example, Musca development board and TF-M)
 - b. Interface RTOS to the TF-M PSA Functional APIs for PSA crypto, secure storage and attestation API on target device
 - c. RTOS can natively implement a sub-set of the APIs and leverage TF-M implementation for remaining
 - d. Run the PSA Functional API tests and capture the output report including pass/fail end result
- 4. Submit the output log of the test suite run with the RTOS product info by emailing it to psacertified@arm.com
- 5. Acknowledgement and approval of the test report will be communicated by the scheme manager
- 6. An authorized product owner can request to have their PSA Functional API Certified RTOS product showcased on psacertified.org
- 7. An authorized product owner can request a trademark license to use the appropriate PSA Functional API Certified logo through psacertified@arm.com

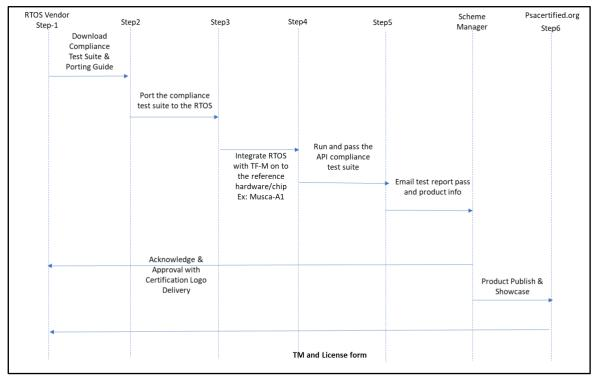


Fig. 2: Process flow for PSA Functional API Certified - RTOS vendor

Steps for Chip or Device Vendor

- 1. Port TF-M to your chip or implement the PSA Functional APIs according to the PSA specification. The security functions in scope are: crypto, attestation and secure storage
- 2. Provide the implementation as part of the reference trusted code for the target chip/device
- 3. Select an RTOS that has ported the compliance checker and successfully run it on an Arm reference platform with a compliant TF-M or any other PSA Functional API Certified device
- 4. Port and integrate the RTOS with the target device and its TF-M/trusted firmware
- 5. Perform test and pass the compliance test suite
- 6. Submit the output log of the test suite run with the chip/device product info by emailing it to psacertified@arm.com
- 7. Acknowledgement and approval of the test report will be communicated by the scheme manager
- 8. An authorized product owner can request to showcase the PSA Functional API Certified chip product on psacertified.org
- 9. An authorized product owner can request a trademark license to use the appropriate PSA Functional API Certified logo through psacertified@arm.com

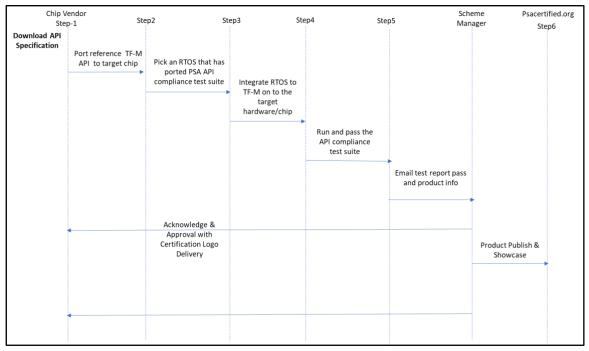


Fig. 3: Process flow for PSA Functional API Certified – chip vendor

Showcasing Your PSA Functional API Certified Product

If the developer product has passed and wants to showcase the products on psacertified.org, they should send the following to psacertified@arm.com along with the test suite output report.

- 1. Test suite output report
- 2. Company logo
- 3. Product name or product family name
- 4. Short product description
- 5. Image or graphic to represent the product
- 6. Link to the product web page (if appropriate)
- 7. Please state whether your company would like to use the PSA Certified logo and trademarks

If you wish to use the PSA Certified logos and trademarks, a trademark agreement will be sent by return email.

FAQs

Is it only crypto, attestation and secure storage test suites I need to run?

Yes

Do I need to run any other test suites for example IPC, TBSA ACK?

No

Can I run in library mode?

Yes

Appendix A – Sample PSA Test Suite Output

***** PSA Architecture Test Suite -Version 0.8 *****

> Running.. Attestation Suite ****** TEST: 801 | DESCRIPTION: Testing initial attestation APIs [Info] Executing tests from non-secure [Check 1] Test psa initial attestation get token with Challenge 32 [Check 2] Test psa initial attestation get token with Challenge 48 [Check 3] Test psa_initial_attestation_get_token with Challenge 64 [Check 4] Test psa_initial_attestation_get_token with zero challenge size [Check 5] Test psa initial attestation get token with small challenge size [Check 6] Test psa_initial_attestation_get_token with invalid challenge size [Check 7] Test psa_initial_attestation_get_token with large challenge size [Check 8] Test psa initial attestation get token with zero as token size [Check 9] Test psa_initial_attestation_get_token with small token size [Check 10] Test psa initial attestation get token size with Challenge 32 [Check 11] Test psa initial attestation get token size with Challenge 48 [Check 12] Test psa_initial_attestation_get_token_size with Challenge 64 [Check 13] Test psa_initial_attestation_get_token_size with zero challenge size [Check 14] Test psa_initial_attestation_get_token_size with small challenge size [Check 15] Test psa_initial_attestation_get_token_size with invalid challenge size [Check 16] Test psa_initial_attestation_get_token_size with large challenge size **TEST RESULT: PASSED** *****

***** PSA Architecture Test Suite -Version 0.8 *****

Running.. Crypto Suite

TEST: 201 | DESCRIPTION: Testing psa crypto init API: Basic [Info] Executing tests from non-secure [Check 1] Test calling crypto functions before psa crypto init [Check 2] Test psa crypto init [Check 3] Test multiple psa crypto init **TEST RESULT: PASSED** ******* TEST: 202 | DESCRIPTION: Testing crypto key management APIs [Info] Executing tests from non-secure [Check 1] Test psa import key 16 Byte AES [Check 2] Test psa_import_key 24 Byte AES [Check 3] Test psa_import_key 32 Byte AES [Check 4] Test psa_import_key with DES 64 bit key [Check 5] Test psa import key with Triple DES 2-Key [Check 6] Test psa_import_key with Triple DES 3-Key [Check 7] Test psa_import_key with key data greater than the algorithm size [Check 8] Test psa_import_key with incorrect key data size [Check 9] Test psa import key with incorrect key type [Check 10] Test psa import key with already occupied key slot [Check 11] Test psa_import_key with invalid key slot [Check 12] Test psa import key with zero key slot **TEST RESULT: PASSED** *****

TEST: 203 | DESCRIPTION: Testing crypto key management APIs

[Info] Executing tests from non-secure

[Check 1] Test psa_export_key 16 Byte AES

[Check 2] Test psa_export_key 24 Byte AES

[Check 3] Test psa_export_key 32 Byte AES

[Check 4] Test psa_export_key with DES 64 bit key

[Check 5] Test psa_export_key with Triple DES 2-Key

[Check 6] Test psa_export_key with Triple DES 3-Key

[Check 7] Test psa_export_key with key policy verify

[Check 8] Test psa_export_key with invalid key slot

[Check 9] Test psa_export_key with zero key slot

[Check 10] Test psa_export_key with less buffer size

 $[{\sf Check}\ 11] {\sf Test}\ {\sf psa_export_key}\ {\sf with}\ {\sf empty}\ {\sf key}\ {\sf slot}$

TEST RESULT: PASSED

TEST: 204 | DESCRIPTION: Testing crypto key management APIs

[Info] Executing tests from non-secure

[Check 1] Test psa_export_public_key 16 Byte AES

[Check 2] Test psa_export_public_key 24 Byte AES

[Check 3] Test psa_export_public_key 32 Byte AES

[Check 4] Test psa_export_public_key with DES 64 bit key

[Check 5] Test psa_export_public_key with Triple DES 2-Key

 $[{\sf Check}\ 6]\ {\sf Test}\ {\sf psa_export_public_key}\ with\ {\sf Triple}\ {\sf DES}\ 3\ {\sf Key}$

TEST RESULT: PASSED

TEST: 205 | DESCRIPTION: Testing crypto key management APIs [Info] Executing tests from non-secure

[Check 1] Test psa_destroy_key 16 Byte AES

[Check 2] Test psa_destroy_key 24 Byte AES

[Check 3] Test psa_destroy_key 32 Byte AES

[Check 4] Test psa_destroy_key with DES 64 bit key

[Check 5] Test psa_destroy_key with Triple DES 2-Key [Check 6] Test psa_destroy_key with Triple DES 3-Key [Check 7] Test psa_destroy_key with invalid key slot [Check 8] Test psa_destroy_key with zero key slot [Check 9] Test psa_destroy_key with empty key slot TEST RESULT: PASSED

TEST: 206 | DESCRIPTION: Testing crypto key management APIs

[Info] Executing tests from non-secure

[Check 1] Test psa_get_key_information 16 Byte AES

[Check 2] Test psa_get_key_information 24 Byte AES

[Check 3] Test psa_get_key_information 32 Byte AES

[Check 4] Test psa_get_key_information wit DE¦[Check 5] Test psa_get_key_information with Triple DES 2-Key

[Check 6] Test psa_get_key_information with Triple DES 3-Key

[Check 7] Test psa_get_key_information with invalid key slot

[Check 8] Test psa_get_key_information with zero key slot

[Check 9] Test psa_get_key_information with empty key slot

TEST RESULT: PASSED

TEST: 207 | DESCRIPTION: Testing crypto key management APIs

[Info] Executing tests from non-secure

[Check 1] Test psa_set_key_policy 16 Byte AES

[Check 2] Test psa_set_key_policy 24 Byte AES

[Check 3] Test psa_set_key_policy 32 Byte AES

[Check 4] Test psa_set_key_policy with DES 64 bit key

[Check 5] Test psa_set_key_policy with Triple DES 2-Key

[Check 6] Test psa_set_key_policy with Triple DES 3-Key

[Check 7] Test psa_set_key_policy with already occupied key slot

[Check 8] Test psa_set_key_policy with invalid key slot

[Check 9] Test psa_set_key_policy with zero key slot

[Check 10] Test psa_set_key_policy with invalid usage TEST RESULT: PASSED

TEST: 208 | DESCRIPTION: Testing crypto key management APIs [Info] Executing tests from non-secure [Check 1] Test psa_get_key_policy 16 Byte AES [Check 2] Test psa_get_key_policy 24 Byte AES [Check 3] Test psa_get_key_policy 32 Byte AES [Check 4] Test psa_get_key_policy with DES 64 bit key [Check 5] Test psa_get_key_policy with Triple DES 2-Key [Check 6] Test psa_get_key_policy with Triple DES 3-Key [Check 7] Test psa_get_key_policy with invalid key slot [Check 8] Test psa_get_key_policy with zero key slot TEST RESULT: PASSED

TEST: 209 | DESCRIPTION: Testing crypto key management APIs

[Info] Executing tests from non-secure

[Check 1] Test psa_set_key_lifetime 16 Byte AES

[Check 2] Test psa_set_key_lifetime with Triple DES 2-Key

[Check 3] Test psa_set_key_lifetime with invalid key slot

[Check 4] Test psa_set_key_lifetime with zero key slot

[Check 5] Test psa_set_key_lifetime with invalid lifetime

TEST RESULT: PASSED

TEST: 210 | DESCRIPTION: Testing crypto key management APIs [Info] Executing tests from non-secure [Check 1] Test psa_get_key_lifetime 16 Byte AES [Check 2] Test psa_get_key_lifetime with Triple DES 2-Key [Check 3] Test psa_get_key_lifetime with invalid key slot [Check 4] Test psa_get_key_lifetime with zero key slot TEST RESULT: PASSED ***************

TEST: 211 | DESCRIPTION: Testing crypto hash functions APIs [Info] Executing tests from non-secure [Check 1] Test psa_hash_setup with MD2 algorithm [Check 2] Test psa_hash_setup with MD4 algorithm [Check 3] Test psa_hash_setup with MD5 algorithm [Check 4] Test psa_hash_setup with RIPEMD160 algorithm [Check 5] Test psa_hash_setup with SHA1 algorithm [Check 6] Test psa_hash_setup with SHA224 algorithm [Check 7] Test psa_hash_setup with SHA256 algorithm [Check 8] Test psa_hash_setup with SHA384 algorithm [Check 9] Test psa_hash_setup with SHA512 algorithm [Check 10] Test psa_hash_setup with Invalid algorithm

TEST: 212 | DESCRIPTION: Testing crypto hash functions APIs

[Info] Executing tests from non-secure

[Check 1] Test psa_hash_update with MD2 algorithm

[Check 2] Test psa_hash_update with MD4 algorithm

[Check 3] Test psa_hash_update with MD5 algorithm

[Check 4] Test psa_hash_update with RIPEMD160 algorithm

[Check 5] Test psa_hash_update with SHA1 algorithm

[Check 6] Test psa_hash_update with SHA224 algorithm

[Check 7] Test psa_hash_update with SHA256 algorithm

[Check 8] Test psa_hash_update with SHA384 algorithm

[Check 9] Test psa_hash_update with SHA512 algorithm

[Check 10] Test psa_hash_update without hash setup

[Check 11] Test psa_hash_update with completed operation handle

TEST RESULT: PASSED

TEST: 213 | DESCRIPTION: Testing crypto hash functions APIs

[Info] Executing tests from non-secure
[Check 1] Test psa_hash_verify with MD2 algorithm
[Check 2] Test psa_hash_verify with MD4 algorithm
[Check 3] Test psa_hash_verify with MD5 algorithm
[Check 4] Test psa_hash_verify with RIPEMD160 algorithm
[Check 5] Test psa_hash_verify with SHA1 algorithm
[Check 6] Test psa_hash_verify with SHA224 algorithm
[Check 7] Test psa_hash_verify with SHA256 algorithm
[Check 8] Test psa_hash_verify with SHA384 algorithm
[Check 9] Test psa_hash_verify with SHA512 algorithm
[Check 10] Test psa_hash_verify with incorrect expected hash
[Check 11] Test psa_hash_verify with incorrect hash length
[Check 12] test psa_hash_verify with inactive & invalid operation handle
TEST RESULT: PASSED

TEST: 214 | DESCRIPTION: Testing crypto hash functions APIs

[Info] Executing tests from non-secure

[Check 1] Test psa_hash_finish with MD2 algorithm

[Check 2] Test psa_hash_finish with MD4 algorithm

[Check 3] Test psa_hash_finish with MD5 algorithm

[Check 4] Test psa_hash_finish with RIPEMD160 algorithm

[Check 5] Test psa_hash_finish with SHA1 algorithm

[Check 6] Test psa_hash_finish with SHA224 algorithm

[Check 7] Test psa_hash_finish with SHA256 algorithm

[Check 8] Test psa_hash_finish with SHA384 algorithm

[Check 9] Test psa_hash_finish with SHA512 algorithm

[Check 10] test psa_hash_finish with inactive operation handle

[Check 11] test psa_hash_finish with invalid hash buffer size

TEST RESULT: PASSED

TEST: 215 | DESCRIPTION: Testing crypto hash functions APIs

[Info] Executing tests from non-secure
[Check 1] Test psa_hash_abort with MD2 algorithm
[Check 2] Test psa_hash_abort with MD4 algorithm
[Check 3] Test psa_hash_abort with MD5 algorithm
[Check 4] Test psa_hash_abort with RIPEMD160 algorithm
[Check 5] Test psa_hash_abort with SHA1 algorithm
[Check 6] Test psa_hash_abort with SHA224 algorithm
[Check 7] Test psa_hash_abort with SHA256 algorithm
[Check 8] Test psa_hash_abort with SHA384 algorithm
[Check 9] Test psa_hash_abort with SHA512 algorithm
[Check 10] Test psa_hash_finish after calling psa_hash_abort

TEST: 223 | DESCRIPTION: Testing crypto key management APIs [Info] Executing tests from non-secure [Check 1] Test psa_key_policy_get_usage with usage as encrypt [Check 2] Test psa_key_policy_get_usage with usage as decrypt [Check 3] Test psa key policy get usage with usage as derive [Check 4] Test psa_key_policy_get_usage with usage as export [Check 5] Test psa key policy get usage with usage as sign [Check 6] Test psa_key_policy_get_usage with usage as verify TEST RESULT: PASSED ******* TEST: 224 | DESCRIPTION: Testing crypto AEAD APIs [Info] Executing tests from non-secure [Check 1] Test psa aead encrypt - CCM - 16B AES - 13B nounce & 8B addi data [Check 2] Test psa aead encrypt - AES-CCM [Check 3] Test psa_aead_encrypt - GCM - 16B AES - 12B Nounce & 12B addi data [Check 4] Test psa_aead_encrypt - DES Key [Check 5] Test psa_aead_encrypt - Empty key slot [Check 6] Test psa_aead_encrypt - Zero key slot

[Info] Executing tests from non-secure

[Check 1] Test psa_aead_decrypt - CCM - 16B AES - 13B nounce & 8B addi data

[Check 2] Test psa_aead_decrypt - AES-CCM

[Check 3] Test psa_aead_decrypt - GCM - 16B AES - 12B Nounce & 12B addi data

[Check 4] Test psa_aead_decrypt - DES Key

[Check 5] Test psa_aead_decrypt - Empty key slot

[Check 6] Test psa_aead_decrypt - Zero key slot

[Check 7] Test psa_aead_decrypt - Invalid key slot

[Check 8] Test psa_aead_decrypt - Unsupported Algorithm

[Check 9] Test psa_aead_decrypt - Invalid key usage

[Check 10] Test psa_aead_decrypt - Small output buffer size

[Check 11] Test psa_aead_decrypt - Invalid cipher text

[Check 12] Test psa_aead_decrypt - Invalid cipher text size

TEST RESULT: PASSED

TEST: 232 | DESCRIPTION: Testing crypto symmetric cipher APIs

[Info] Executing tests from non-secure

[Check 1] Test psa_cipher_encrypt_setup 16 Byte AES

[Check 2] Test psa_cipher_encrypt_setup 24 Byte AES

[Check 3] Test psa_cipher_encrypt_setup 32 Byte AES

[Check 4] Test psa_cipher_encrypt_setup DES 64 bit key

[Check 5] Test psa_cipher_encrypt_setup Triple DES 2-Key

[Check 6] Test psa_cipher_encrypt_setup Triple DES 3-Key

[Check 7] Test psa_cipher_encrypt_setup 16 Byte raw data

[Check 8] Test psa_cipher_encrypt_setup - not a cipher algorithm [Check 9] Test psa_cipher_encrypt_setup - unknown cipher algorithm [Check 10] Test psa_cipher_encrypt_setup - incompatible key ARC4 [Check 11] Test psa_cipher_encrypt_setup - invalid key slot [Check 12] Test psa_cipher_encrypt_setup - empty key slot [Check 13] Test psa_cipher_encrypt_setup - zero as key slot [Check 14] Test psa_cipher_encrypt_setup - incorrect usage TEST RESULT: PASSED

TEST: 233 | DESCRIPTION: Testing crypto symmetric cipher APIs [Info] Executing tests from non-secure [Check 1] Test psa_cipher_decrypt_setup 16 Byte AES [Check 2] Test psa_cipher_decrypt_setup 24 Byte AES [Check 3] Test psa_cipher_decrypt_setup 32 Byte AES [Check 4] Test psa_cipher_decrypt_setup DES 64 bit key [Check 5] Test psa_cipher_decrypt_setup Triple DES 2-Key [Check 6] Test psa_cipher_decrypt_setup Triple DES 3-Key [Check 7] Test psa cipher decrypt setup 16 Byte raw data [Check 8] Test psa_cipher_decrypt_setup - not a cipher algorithm [Check 9] Test psa_cipher_decrypt_setup - unknown cipher algorithm [Check 10] Test psa_cipher_decrypt_setup - incompatible key ARC4 [Check 11] Test psa cipher decrypt setup - invalid key slot [Check 12] Test psa cipher decrypt setup - empty key slot [Check 13] Test psa_cipher_decrypt_setup - zero as key slot [Check 14] Test psa cipher decrypt setup - incorrect usage **TEST RESULT: PASSED** ******

TEST: 235 | DESCRIPTION: Testing crypto symmetric cipher APIs [Info] Executing tests from non-secure [Check 1] Test psa_cipher_set_iv 16 Byte AES [Check 2] Test psa_cipher_set_iv 24 Byte AES [Check 3] Test psa_cipher_set_iv 32 Byte AES [Check 4] Test psa_cipher_set_iv DES 64 bit key [Check 5] Test psa_cipher_set_iv Triple DES 2-Key [Check 6] Test psa_cipher_set_iv Triple DES 3-Key [Check 7] Test psa_cipher_set_iv AES - small iv buffer [Check 8] Test psa_cipher_set_iv DES - small iv buffer [Check 9] Test psa_cipher_set_iv AES - large iv buffer [Check 10] Test psa_cipher_set_iv DES - large iv buffer TEST RESULT: PASSED

TEST: 236 | DESCRIPTION: Testing crypto symmetric cipher APIs [Info] Executing tests from non-secure [Check 1] Test psa_cipher_update - Encrypt - AES CBC_NO_PADDING [Check 2] Test psa_cipher_update - Encrypt - AES CBC_NO_PADDING (Short input) [Check 3] Test psa_cipher_update - Encrypt - AES CBC_PKCS7 [Check 4] Test psa cipher update - Encrypt - AES CBC PKCS7 (Short input) [Check 5] Test psa_cipher_update - Encrypt - AES CTR [Check 6] Test psa cipher update - Encrypt - DES CBC (nopad) [Check 7] Test psa_cipher_update - Encrypt - 2-key 3DE -CBC (nopad) [Check 8] Test psa cipher update - Encrypt - 3-key 3DE -CBC (nopad) [Check 9] Test psa_cipher_update - small output buffer size [Check 10] Test psa cipher update - Decrypt - AES CBC NO PADDING [Check 11] Test psa cipher update - Decrypt - AES CBC NO PADDING (Short input) [Check 12] Test psa_cipher_update - Decrypt - AES CBC_PKCS7 [Check 13] Test psa cipher update - Decrypt - AES CBC PKCS7 (Short input) [Check 14] Test psa cipher update - Decrypt - AES CTR [Check 15] Test psa cipher update - Decrypt - DES CBC (nopad) [Check 16] Test psa_cipher_update - Decrypt - 2-key 3DE -CBC (nopad) [Check 17] Test psa_cipher_update - Decrypt - 3-key 3DE -CBC (nopad) **TEST RESULT: PASSED**

TEST: 237 | DESCRIPTION: Testing crypto symmetric cipher APIs

[Info] Executing tests from non-secure

[Check 1] Test psa_cipher_finish - Encrypt - AES CBC_NO_PADDING

[Check 2] Test psa_cipher_finish - Encrypt - AES CBC_NO_PADDING (Short input)

[Check 3] Test psa_cipher_finish - Encrypt - AES CBC_PKCS7

[Check 4] Test psa_cipher_finish - Encrypt - AES CBC_PKCS7 (Short input)

[Check 5] Test psa_cipher_finish - Encrypt - AES CTR

[Check 6] Test psa_cipher_finish - Encrypt - AES CTR (short input)

[Check 7] Test psa_cipher_finish - Encrypt - DES CBC (nopad)

[Check 8] Test psa_cipher_finish - Encrypt - 2-key 3DE -CBC (nopad)

[Check 9] Test psa_cipher_finish - Encrypt - 3-key 3DE -CBC (nopad)

[Check 10] Test psa_cipher_finish - small output buffer size

[Check 11] Test psa_cipher_finish - Decrypt - AES CBC_NO_PADDING

[Check 12] Test psa_cipher_finish - Decrypt - AES CBC_NO_PADDING (Short input)

[Check 13] Test psa_cipher_finish - Decrypt - AES CBC_PKCS7

[Check 14] Test psa_cipher_finish - Decrypt - AES CBC_PKCS7 (Short input)

[Check 15] Test psa_cipher_finish - Decrypt - AES CTR

[Check 16] Test psa_cipher_finish - Decrypt - AES CTR (short input)

[Check 17] Test psa_cipher_finish - Decrypt - DES CBC (nopad)

[Check 18] Test psa_cipher_finish - Decrypt - 2-key 3DE -CBC (nopad)

[Check 19] Test psa_cipher_finish - 3-key 3DE -CBC (nopad)

TEST RESULT: PASSED

TEST: 238 | DESCRIPTION: Testing crypto symmetric cipher APIs [Info] Executing tests from non-secure [Check 1] Test psa_cipher_abort - Encrypt - AES CBC_NO_PADDING [Check 2] Test psa_cipher_abort - Encrypt - AES CBC_PKCS7 [Check 3] Test psa_cipher_abort - Encrypt - AES CTR [Check 4] Test psa_cipher_abort - Encrypt - DES CBC (nopad) [Check 5] Test psa_cipher_abort - Encrypt - 2-key 3DE -CBC (nopad) [Check 6] Test psa_cipher_abort - Encrypt - 3-key 3DE -CBC (nopad) [Check 7] Test psa_cipher_abort - Decrypt - AES CBC_NO_PADDING [Check 8] Test psa_cipher_abort - Decrypt - AES CBC_PKCS7 [Check 9] Test psa_cipher_abort - Decrypt - AES CTR [Check 10] Test psa_cipher_abort - Decrypt - DES CBC (nopad) [Check 11] Test psa cipher abort - Decrypt - 2-key 3DE -CBC (nopad) [Check 12] Test psa_cipher_abort - Decrypt - 3-key 3DE -CBC (nopad) [Check 1] Test psa_cipher_update after psa_cipher_abort should fail TEST RESULT: PASSED ***** ************ Crypto Suite Report ********* TOTAL TESTS: 24 TOTAL PASSED: 24 TOTAL SIM ERROR:0 TOTAL FAILED:0 TOTAL SKIPPED:0 *****

***** PSA Architecture Test Suite -Version 0.8 *****

[Check 3] Call remove API for UID 6 which is not set [Check 4] Call get API for UID 6 which is removed [Check 5] Call get_info API for UID 6 which is removed [Check 6] Call remove API for UID 6 which is removed Set storage for UID 6 [Check 7] Call get API for different UID 6 [Check 8] Call get_info API for different UID 6 [Check 9] Call remove API for different UID 6 TEST RESULT: PASSED

TEST: 402 | DESCRIPTION: Write once error check

[Info] Executing tests from non-secure

[Check 1] Update the flag of UID 1 with WRITE_ONCE flag

[Check 2] Try to remove the UID 1 having WRITE_ONCE flag

[Check 3] Create a new UID 2 with WRITE_ONCE flag

[Check 4] Try to remove the UID 2 having WRITE_ONCE flag

[Check 5] Try to change the length of write_once UID 2

[Check 6] Check UID removal still fails

[Check 7] Try to change the WRITE_ONCE flag to None for UID 2

[Check 8] Check UID removal still fails

TEST RESULT: PASSED

TEST: 403 | DESCRIPTION: Insufficient space check

[Info] Executing tests from non-secure

[Check 1] Overload storage space

Remove all registered UIDs

[Check 2] Overload storage again to verify all previous UID removed

Remove all registered UIDs

TEST RESULT: PASSED

TEST: 404 | DESCRIPTION: Data Consistency check

[Info] Executing tests from non-secure

[Check 1] Call get API with incorrect length

[Check 2] Old buffer invalid after length change

TEST RESULT: PASSED

TEST: 405 | DESCRIPTION: Success scenarios check

[Info] Executing tests from non-secure

[Check 1] Set UID with data length zero and call storage APIs

[Check 2] Resetting the length check

TEST RESULT: PASSED

TEST: 406 | DESCRIPTION: Flags not supported check

[Info] Executing tests from non-secure

[Check 1] Call set API with valid flag values

TEST RESULT: PASSED

TEST: 407 | DESCRIPTION: Incorrect Size check

[Info] Executing tests from non-secure

Create a valid Storage

Increase the length of storage

[Check 1] Call get API with old length

Decrease the length of storage

[Check 2] Call get API with old length

[Check 3] Call get API with valid length

TEST RESULT: PASSED

TEST: 408 | DESCRIPTION: Invalid offset check [Info] Executing tests from non-secure

[Check 1] Try to access data with varying valid offset

[Check 2] Try to access data with varying invalid offset

TEST RESULT: PASSED

TEST: 409 | DESCRIPTION: Invalid Arguments check

[Info] Executing tests from non-secure

[Check 1] Call set API with NULL pointer and data length 0

[Check 2] Create UID with zero data length

[Check 3] Try to set NULL buffer for existing UID

[Check 4] Call get API with NULL read buffer and data length 0

[Check 5] Increase the length

TEST RESULT: PASSED

TEST: 410 | DESCRIPTION: UID value zero check

[Info] Executing tests from non-secure

[Check 1] Creating storage with UID 0 should fail

TEST RESULT: PASSED

TEST: 411 | DESCRIPTION: Optional APIs: UID not found check

[Info] Executing tests from non-secure

Test Case skipped as Optional PS APIs are not supported.

TEST RESULT: SKIPPED (Skip Code=0x2B)

TEST: 412 | DESCRIPTION: Optional APIs: Invalid arguments and offset invalid

[Info] Executing tests from non-secure

Test Case skipped as Optional PS APIs are not supported.

TEST RESULT: SKIPPED (Skip Code=0x2B)

TEST: 413 | DESCRIPTION: Set_Extended and Create api : Success

[Info] Executing tests from non-secure

Test Case skipped as Optional PS APIs are not supported.

TEST RESULT: SKIPPED (Skip Code=0x2B)

TEST: 414 | DESCRIPTION: Optional APIs not supported check

[Info] Executing tests from non-secure

Optional PS APIs are not supported.

[Check 1] Call to create API should fail as API not supported

[Check 2] Create valid storage with set API

[Check 3] Call to set_extended API call should fail

[Check 4] Verify data is unchanged

TEST RESULT: PASSED

TEST: 415 | DESCRIPTION: Create API write_once flag value check

[Info] Executing tests from non-secure

Test Case skipped as Optional PS APIs are not supported.

TEST RESULT: SKIPPED (Skip Code=0x2B)

*********** Protected Storage Suite Report *********

TOTAL TESTS: 15

TOTAL PASSED : 11

TOTAL SIM ERROR : 0

TOTAL FAILED:0

TOTAL SKIPPED:4
